





# Contents

- Our Venues
- Beyond Business
- Inspired Meetings
- Corporate Retreats
- Team Building
- Food & Drink
- Extra Touches
- Our Commitment
- Group Capacity Chart





## M25 & South East

- 1. Brandshatch Place Hotel & Spa Fawkham, Kent
- 2. Buxted Park Hotel Ashdown Forest, East Sussex
- 3. Chilston Park Hotel Lenham, Kent
- 4. Nutfield Priory Hotel & Spa Nutfield, Surrey
- **5. Woodlands Park Hotel** Cobham, Surrey

### South West

- **6. Audleys Wood Hotel** Basingstoke, Hampshire
- **7. Bailbrook House Hotel** Bath, Somerset
- **8. Rhinefield House Hotel** The New Forest, Hampshire

### Midlands

- 9. Ettington Park Hotel Stratford-upon-Avon, Warwickshire
- 10. Fawsley Hall Hotel & Spa Fawsley, Northamptonshire
- 11. New Hall Hotel & Spa Sutton Coldfield, Birmingham
- 🛑 12. Stanbrook Abbey Hotel Callow End, Worcester

### North

- **13. Crathorne Hall Hotel** Yarm, North Yorkshire
- 14. Rookery Hall Hotel & Spa Nantwich, Cheshire
- **15. Wood Hall Hotel & Spa** Wetherby, West Yorkshire

## Scotland

■ 16. Norton House Hotel & Spa Edinburgh

## Channel Islands

- 17. Grand Jersey Hotel & Spa St Helier, Jersey
- 18. L'Horizon Beach Hotel & Spa St Brelade, Jersey
- **19. St Pierre Park Hotel, Spa & Golf Resort** St Peter Port, Guernsey



# Beyond Business

Welcome to our collection of unique meeting and events venues located across the UK and Channel Islands. Our expert planning teams have been delivering flawless events for decades in our historic venues, which were built to bring people together to meet, deliberate and entertain.

From day and residential meetings, exclusive corporate retreats and an exciting range of team building events, we can do it all. Share your specific requirements and objectives and we will hand craft an unforgettable experience that is completely bespoke to you, your client or business.



# Inspired Meetings

## Hand crafted for you

Exclusive board meetings, hybrid meetings, training events and conferences for 8, 24 or 32 hours or as long as you need. The collection offers a range of venue spaces including a mix of traditional boardrooms, large conference suites, breakout rooms for training or dining as well as modern, dedicated conference centres - there is an abundance of adaptable space, inside and out, to host your event your way.

## What you can expect:

Unique and show-stopping meeting rooms

Modern dedicated conference centres at selected venues

Natural daylight, with space for 8 to 350 delegates

Access to terraces, patios and lawns for activities and dining

Fast, efficient Wi-Fi, table top multi-plug adaptors and Alexa smart speaker

LCD projector and screen or TV, flip chart and stationery pack

Dedicated Hand Picked Host from the moment you arrive



# Corporate Retreats

## Our house is your home

It's time for some quality time - for your team to down tools, escape the office and leave it all behind. Take Full-Exclusive Use of one of our country house or island resort venues or, Part-Exclusive Use; with a self-contained section of a venue just for your group. Our specialist event teams help you to plan seamlessly in advance and deliver high quality, attentive yet discreet service during the entire event itself – giving you a totally bespoke modern-day corporate retreat experience like no other

## What you can expect:

Flexibility to make our venue or self-contained area your own, and your event exactly how you want it

Ideal for exclusive product launches and car launches at selected venues Adjoining meeting spaces that flow seamlessly from one room to another Venues with private cinemas at selected locations

Expert chefs to create a variety of dining experiences tailored to your event



## What you can expect:

Archery
Clay pigeon shooting
Duck herding
Chef's table dining
Cocktail masterclasses
Go karting
Falconry

# Team Building

### Let's have some fun

There is an abundance of space at a Hand Picked Hotel, with each venue set in acres of gardens, parkland and woodland for your delegates to enjoy. From the intimate to the extravagant, we go above and beyond to tailor make an experience that best meets your objectives and aligns with your brand. Our venues are easily accessible and flexible with multi-use event rooms and outdoor spaces for work and play.



# Food & Drink

## Nourished and energised

Our chefs create authentic home cooked food with a modern British focus. Seasonality, freshness and provenance come together to create tantalising break items, lunches, pre-dinner drink activities and dinners for your delegates. Expert event planners help you create the perfect flow of food and refreshment touch points throughout your event, at times to suit your agenda and objectives. This keeps your group nourished and focused, hydrated and happy.





## What you can expect:

In room mini bar with still and sparkling water, soft drinks and chocolate bars

Morning break with fresh fruit, dried fruit and seed bar, warm pastry, dark chocolate, tea and coffee, savoury snack with a local twist and fruit smoothie

Light working lunch with a mug of soup, selection of deli style sandwiches, wraps and chips Afternoon break with fresh fruit, dried fruit and seed bar, warm pastry, dark chocolate, tea and coffee, sweet snack with a local twist and fruit smoothie

24 and 32 hour events include a 3 course plated dinner or build your own burger bar and dessert cart, Chinese noodle boxes and dessert cart, burrito bar and dessert cart, charcuterie grazing bar and dessert cart or a ploughman's table





# Extra Touches

## Make it memorable

We have some sensational upgrade options available to turn a great event into something quite remarkable. We welcome and encourage your own thoughts and ideas and can't wait to help you create an event that's completely bespoke to you and your event objectives.

## What you can create:

Treat delegates to a full traditional breakfast in a private dining room on arrival Upgrade to a deli style lunch or an impressive 2 or 3 course plated lunch Deliver customised donuts, cream tea, mini ice cream tubs or pic'n'mix sweeties to the meeting room

Send a cold glass of Champagne to delegates getting ready for dinner in their rooms, or a night cap before bed

Entertain with a themed bar and mixologist before dinner

Switch up dinner time with our food trucks serving street food, wood fired pizza and more...





### M25 & SOUTH EAST

**1.** Brandshatch Place Hotel & Spa Fawkham, Kent





3. Chilston Park Hotel Lenham, Kent

2. Buxted Park Hotel
Ashdown Forest, East Sussex



**4. Nutfield Priory Hotel & Spa** Nutfield, Surrey

# At a glance

Train services from within 30 minutes of Central London
Access to London Heathrow,
Gatwick and City airports
Access to Ebbsfleet and Ashford
International train stations
Connections to Eurostar
services and Channel ports
Easy access to the M25, M23,
M20 and other major roads



**5. Woodlands Park Hotel** Cobham, Surrey

# BRANDSHATCH PLACE

— HOTEL & SPA — FAWKHAM, KENT



# At a glance

38 bedrooms I flexible meeting rooms Host up to 160 delegates



# Nearest Motorway Link

M25 / M20 5 miles



## Nearest Airport

London City 20 miles / Gatwick 30 miles



## **Nearest Train Station**

Longfield 2 miles / Ebbsfleet International 7 miles



### 12 Acres

Private grounds



# Health Club and Spa

Gym, pool, classes, spa



## Wi-Fi

Complimentary high speed Wi-Fi



## Parking

Complimentary parking



# Electric Vehicle Charge Point

On-site charging



# **Room Capacities**

#### BRANDSHATCH PLACE HOTEL & SPA

	Max Capacity	Cabaret	Classroom	Theatre	U-Shape	Boardroom	Reception	Dining	Dimensions (metres)	Meeting Rooms	Bedrooms
Terrace Suite	160	60	48	160	36	31	150	110	L14.4 x W11.1 x H3	6	38
Garden Room	24	15	9	24	10	14	-	-	L9.3 x W5.7 x H2.1		
Ash	36	20	12	36	15	14	-	30	L7.2 x W6.2 x H2.7		
Boardroom	36	20	12	36	15	14	-	30	L8.3 x W6.7 x H2.8		
Oak	50	-	-	50	-	27	-	40	L11 x W4.2 x H2.2		
Atrium	150	-	-	-	-	-	150	-	L13.4 x W10.9 x H3.9		



Located just ten minutes from the M25 and M20, Brandshatch Place is a Georgian mansion set in the Kent countryside just 25 miles from Central London.

The largest space, the Terrace Suite, has its own dedicated entrance, complete with reception area, cloakroom and outdoor courtyard. There are also extensive leisure facilities on-site where delegates can unwind and a large front lawn ideal for team building activities.

Brandshatch Place Hotel & Spa Brands Hatch Road, Fawkham, Kent DA3 8NQ (sat nav DA3 8PD) 01474 875000 or 0845 072 7395\* brandshatchplace@handpicked.co.uk

# **BUXTED PARK**

ASHDOWN FOREST, EAST SUSSEX



# At a glance

44 bedrooms 7 flexible meeting rooms Host up to 200 delegates Private cinema



# Nearest Motorway Link

M25 / M23 24 miles



# Nearest Airport

Gatwick 24 miles



## Nearest Train Station

Buxted 0.5 miles / Uckfield 2.7 miles



# 312 Acres

Private grounds



## Gym

On-site fitness room



# Wi-Fi

Complimentary high speed Wi-Fi



# Parking

Complimentary parking



# Room Capacities

#### BUXTED PARK HOTEL

	Max Capacity	Cabaret	Classroom	Theatre	U-Shape	Boardroom	Reception	Dining	Dimensions (metres)	Meeting Rooms	Bedrooms
Ballroom	200	85	60	180	45	50	200	120	L13.6 x W9.1 x H4	7	44
Library	60	20	20	60	20	24	60	30	L8.4 x W6.2 x H4		
Blue Drawing Room	30	15	10	30	10	15	30	20	L6 x W6.3 x H4		
Red Drawing Room	60	20	20	60	20	25	60	30	L8.5 x W6.3 x H4		
Orangery	90	50	35	90	45	45	90	70	L23.9 x W5.6 x H6.5		
Oriental	20	-	-	-	-	-	20	-	L6.9 x W6.4 x H2.5		
Private Cinema	55	-	-	55	-	-	55	-	L9 x W7 x H2.5		



Situated within 312 acres of the finest East Sussex parkland, Buxted Park is a rural Palladian mansion located 35 minutes south of the M25 and 30 minutes from both Tunbridge Wells and Brighton.

Light and airy meeting rooms with high ceilings and stately features promise to host memorable events, especially exclusive use, while the breath-taking grounds lend perfectly to team building or alfresco meetings.

**Buxted Park Hotel** Buxted, Near Uckfield, East Sussex TN22 4AY (sat nav TN22 4AY) 01825 733333 or 0845 072 7412\* buxtedpark@handpicked.co.uk

# CHILSTON PARK HOTEL LENHAM. KENT



# At a glance

53 bedrooms
10 flexible meeting rooms
Host up to 150 delegates
Self-contained and semi exclusive
Coach House and meeting rooms



# Nearest Motorway Link

M<sub>25</sub> / M<sub>20</sub> 6 miles



# Nearest Airport

Gatwick 43 miles



### Nearest Train Station

Lenham 1.5 miles / Ashford International 12 miles



## 22 Acres

Private grounds



## Wi-Fi

Complimentary high speed Wi-Fi



# Parking

Complimentary parking



# **Room Capacities**

#### CHILSTON PARK HOTEL

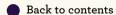
	Max Capacity	Cabaret	Classroom	Theatre	U-Shape	Boardroom	Reception	Dining	Dimensions (metres)	Meeting Rooms	Bedrooms
Orangery	150	28	30	100	18	20	150	50	L9.4 x W8.1 x H2	10	53
Fitzhammond Suite	150	46	50	120	40	50	150	100	L15.2 x W7.8 x H3		
Blue Room	100	30	30	40	20	20	100	50	L9.4 x W7.8 x H3		
Viscount	30	18	20	30	12	14	-	30	L8.9 x W5.3 x H2.9		
The Coach House	120	42	40	80	36	40	120	60	L13.1 x W5.9 x H3.2		
Star Room	30	12	18	30	16	16	-	16	L7.2 x W5.3 x H3		
Tack Room	10	-	-	-	-	10	-	-	L6.7 x W4.7 x H2.5		
Library	16	6	8	15	8	10	-	16	L5.4 x W4.8 x H2.5		
Green Room	20	12	12	20	10	14	20	20	L6 x W4.5 x H2.5		
Hamilton	10	-	-	-	6	10	-	-	L6.5 x W3.9 x H2.8		



Chilston Park is a charming and welcoming venue with flexible space for meetings and events just moments from the M20 and close to Ashford and Maidstone.


Ideal for delegates travelling from London, or into the UK via the Channel Tunnel, Chilston Park has exemplary function space including elegant meeting rooms in the main house and the self-contained semi exclusive Grade II listed Coach House.

Chilston Park Hotel Sandway, Lenham, Maidstone, Kent ME17 2BE (sat nav ME17 2BE) 01622 859803 or 0845 072 7426\* chilstonpark@handpicked.co.uk



# NUTFIELD PRIORY

- HOTEL & SPA -NUTFIELD. SURREY





# Nearest Motorway Link

M25 4 miles



# Nearest Airport

Gatwick 10 miles / Heathrow 30 miles



## Nearest Train Station

Redhill 2 miles / 30 minutes to London Victoria



## 12 Acres

Private grounds



# Health Club and Spa

Gym, pool, classes, spa



## Wi-Fi

Complimentary high speed Wi-Fi



## Parking

Complimentary parking



# Room Capacities

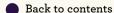
#### NUTFIELD PRIORY HOTEL & SPA

	Max Capacity	Cabaret	Classroom	Theatre	U-Shape	Boardroom	Reception	Dining	Dimensions (metres)	Meeting Rooms	Bedrooms
Fielden Suite	120	60	50	100	40	42	120	100	L12.6 x W8.8 x H4.9	9	60
Gibson	70	40	35	70	32	34	70	60	L11 x W8.8 x H3.7		
Kenley	30	14	-	30	-	14	-	-	L8.6 x W4.6 x H3.1		
Leigh	25	15	20	25	12	16	20	20	L7 x W6 x H4.6		
Worth	15	-	6	15	6	10	15	12	L6.5 x W5.5 x H4.6		
Earlswood	15	-	-	15	-	8	-	-	L5.4 x W4.6 x H3.1		
Study	10	-	-	-	-	8	-	10	L5.9 x W3.5 x H3.7		
Godstone	9	-	-	9	-	6	-	-	L5.2 x W3 x H3.1		
Oxted	9	-	-	9	-	6	-	-	L5.6 x W3 x H3.1		



With commanding rural views overlooking three counties, it is easy to forget that Nutfield Priory is situated just minutes from the M25, close to London Gatwick Airport and a 30 minute direct train ride from London Victoria to Redhill. The hotel offers a welcoming mix of period charm and contemporary elegance with meeting rooms that boast natural daylight and impressive features from fireplaces to traditional bay windows. Nutfield Priory also sits within impressive grounds ideal for outdoor dining and a full range of team building activities.

Nutfield Priory Hotel & Spa Nutfield, Near Redhill, Surrey RH1 4EL (sat nav RH1 4EL) 01737 824400 or 0845 072 7485\* nutfieldpriory@handpicked.co.uk



# WOODLANDS PARK

COBHAM, SURREY







57 bedrooms 3 flexible meeting rooms Host up to 200 delegates



# Nearest Motorway Link

M25 6 miles



# Nearest Airport

Heathrow 16 miles / Gatwick 20 miles



## Nearest Train Station

Cobham 1 mile / Leatherhead 1 mile 30 minutes to London Waterloo



## 8 Acres

Private grounds



### Gym

On-site fitness room, multi-sports court



### Wi-Fi

Complimentary high speed Wi-Fi



## Parking

Complimentary parking



# Electric Vehicle Charge Point

On-site charging



# Room Capacities

#### WOODLANDS PARK HOTEL

	Max Capacity	Cabaret	Classroom	Theatre	U-Shape	Boardroom	Reception	Dining	Dimensions (metres)	Meeting Rooms	Bedrooms
Prince of Wales Suite	200	90	40	200	44	50	200	150	L13 x W12 x H3	9	57
Cornwall Suite	100	35	25	80	30	30	100	70	L13 x W6 x H3		
Drawing Room	70	28	25	70	26	24	70	50	L11 x W5 x H3		
Sitting Room	40	21	14	35	18	20	40	30	L8 x W6 x H3		
Study	30	14	10	25	10	14	30	20	L7 x W6 x H3		
Chester Suite	40	14	8	25	10	10	40	20	L6 x W6.1 x H3		
Lancaster Suite	60	21	18	35	18	20	60	30	L7.7 x W6.7 x H3		
Boardroom	10	-	-	-	-	8	10	10	L6 x W3 x H3		
Garden Room	10	-	-	-	-	8	10	10	L5 x W4 x H3		



Woodlands Park is a charming Victorian property located between J9 and J10 of the M25 in Surrey, with easy access to Heathrow and Gatwick airports and only 30 minutes from London Waterloo and Victoria train stations.

An inspiring setting for delegates, Woodlands Park has a range of elegant function spaces with period features and an abundance of natural daylight. Its brand new terrace opening out onto lawns is also ideal for outdoor dining and team building events.

Woodlands Park Hotel Woodlands Lane, Stoke D'Abernon, Cobham, Surrey KT11 3QB (sat nav KT11 3QB) 01372 843933 or 0845 072 7581\* woodlandspark@handpicked.co.uk



#### SOUTH WEST

Audleys Wood Hotel
Basingstoke, Hampshire



# At a glance

Prime locations for Reading
Bath city centre and the
New Forest

Access to Southampton, Bristo and Bournemouth airports

Connections to M3, M4 ar other major roads



Rhinefield House Hotel
The New Forest, Hampshire



Bailbrook House Hotel Bath, Somerset

# AUDLEYS WOOD HOTEL BASINGSTOKE, HAMPSHIRE



# At a glance

72 bedrooms
5 flexible meeting rooms
Host up to 200 delegates
Garden Pavilion



## Nearest Motorway Link

M<sub>3</sub> 2 miles



## Nearest Airport

Southampton 31 miles / Heathrow 40 miles



## **Nearest Train Station**

Basingstoke 2 miles / Easy access to London



## 7 Acres

Private grounds



### Wi-Fi

Complimentary high speed Wi-Fi



## Parking

Complimentary parking



# Electric Vehicle Charge Point

On-site charging



# Room Capacities

#### AUDLEYS WOOD HOTEL

	Max Capacity	Cabaret	Classroom	Theatre	U-Shape	Boardroom	Reception	Dining	Dimensions (metres)	Meeting Rooms	Bedrooms
Garden Pavilion	200	160	80	200	45	60	200	200	L30 x W12 x H2.3	6	72
Sir George Bradshaw	50	32	25	50	25	30	50	40	L7.2 x W7 x H2.8		
Lord Camrose	50	32	25	50	25	30	50	-	L7.2 x W7 x H2.8		
Lord Bolton	30	16	24	30	12	18	30	-	L7.2 x W5.2 x H2.8		
Lord Curzon	30	16	24	30	12	18	30	-	L7.2 x W5.2 x H2.8		
Simonds Room	30	16	24	30	12	18	30	20	L7.2 x W5.2 x H2.8		



A former Victorian country mansion, Audleys Wood is located within easy reach of major motorways making it an ideal retreat from the capital.

The hotel offers wonderful character and charm, with six flexible meeting rooms displaying original features blended with contemporary décor and lots of natural light. The largest space, the Garden Pavilion has its own dedicated entrance, complete with foyer, sound insulation, air conditioning and heating, and a private patio with BBQ and toilets.

**Audleys Wood Hotel** Alton Road, Basingstoke, Hampshire RG25 2JT (sat nav RG21 3BA) 01256 817555 or 0845 072 7405\* audleyswood@handpicked.co.uk

# **BAILBROOK HOUSE**

BATH, SOMERSET



# At a glance



# Nearest Motorway Link

M4 8 miles



# Nearest Airport

Bristol 20 miles



## Nearest Train Station

Bath Spa 2.5 miles



## 20 Acres

Private grounds



## Gym

On-site fitness room



Complimentary high speed Wi-Fi



## Parking

Complimentary parking



# Electric Vehicle Charge Point

On-site charging



# Room Capacities

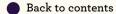
### BAILBROOK HOUSE HOTEL

	Max Capacity	Cabaret	Classroom	Theatre	U-Shape	Boardroom	Reception	Dining	Dimensions (metres)	Meeting Rooms	Bedrooms
Brunel Suite	200	80	64	160	40	48	200	120	L17.8 x W8.4 x H3.5	13	94
Queen Charlotte	60	40	24	60	24	24	70	40	L9.4 x W6.4 x H4.4		
Newbridge	60	40	24	60	24	24	60	40	L9.7 x W8.5 x H2.5		
Cleveland	40	20	18	40	16	20	42	20	L8.2 x W6.8 x H2.5		
Duke of Clarence	40	20	18	40	16	20	30	30	L8.5 x W6.6 x H4.4		
Victoria	20	-	-	20	-	14	-	-	L7.3 x W4.5 x H2.5		
Midland	8	-	-	-	-	8	-	-	L5.4 x W3.5 x H2.5		
Pulteney	8	-	-	-	-	8	-	-	L5.4 x W3.5 x H2.5		
Solsbury	30	-	-	30	-	20	-	20	L8 x W4.2 x H2.6		
Alexandra	14	-	-	-	-	14	-	14	L6.6 x W5.1 x H3		
Royal Victoria	12	-	-	-	-	12	-	12	L5.7 x W5.1 x H3		
Sydney	10	-	-	-	-	10	-	10	L6 x W3.9 x H3		
Henrietta	8	-	-	-	-	8	-	8	L7.2 x W3.2 x H3		



Bailbrook House has a wonderful mix of period and modern function spaces. Ideal for large groups, the hotel also has a dedicated conference centre, Bailbrook Court, and offers free parking and extensive grounds for conferences and team building events.

Bailbrook House Hotel Eveleigh Avenue, London Road, Bath, Somerset BA17JD (sat nav BA17DA) 01225 855100 or 0845 072 7515\* bailbrookhouse@handpicked.co.uk



# RHINEFIELD HOUSE

THE NEW FOREST, HAMPSHIRE



# At a glance

50 bedrooms
9 flexible meeting rooms
Host up to 160 delegates
Dedicated meetings facilit



# Nearest Motorway Link

M27 8 miles



# Nearest Airport

Bournemouth 20 miles / Southampton 22 miles



## Nearest Train Station

Brockenhurst 3 miles / Southampton 20 miles



## 40 Acres

Private grounds



## Swimming Pool and Gym

Indoor and outdoor pool, gym, treatments



### Wi-Fi

Complimentary high speed Wi-Fi



## Parking

Complimentary parking



# Electric Vehicle Charge Point

On-site charging



# Room Capacities

#### RHINEFIELD HOUSE HOTEL

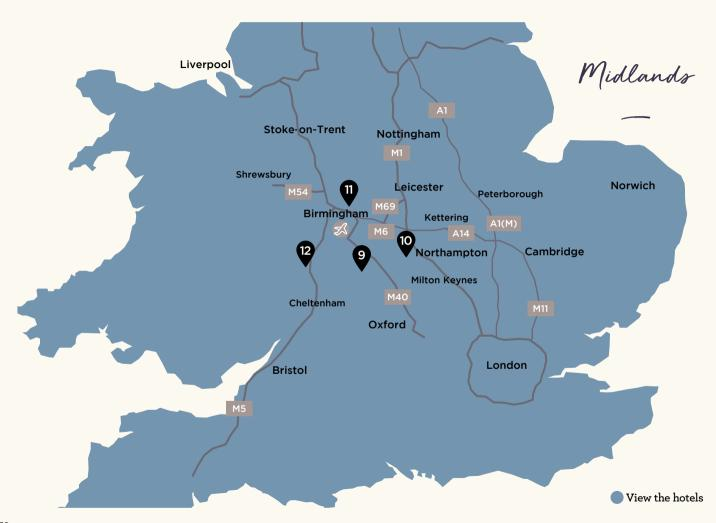
	Max Capacity	Cabaret	Classroom	Theatre	U-Shape	Boardroom	Reception	Dining	Dimensions (metres)	Meeting Rooms	Bedrooms
Grand Hall	130	60	40	120	40	48	130	100	L15.8 x W7.5 x H11.3	9	50
Kings	100	30	25	80	30	35	100	50	L8.2 x W6.1 x H3.9		
Keepers	40	20	16	40	25	28	-	30	L9.7 x W5.4 x H3		
Hurst Castle	160	60	72	160	55	56	130	100	L14.6 x W8.3 x H3		
- Hurst Suite	50	25	30	50	35	25	50	40	L6.3 x W8.3 x H3		
- Castle Suite	60	25	45	60	35	25	50	50	L7.9 x W8.3 x H3		
Brockenhurst	12	-	-	-	-	12	-	-	L4.5 x W6.1 x H3		
Bucklers	12	-	-	-	-	12	-	-	L4.5 x W6.1 x H3		
Lyndhurst	12	-	-	-	-	12	-	-	L3.9 x W6.1 x H3		
Oriel	8	-	-	-	-	6	-	8	L4.9 x W4.4 x H3		



Located in the New Forest National Park and set in 40 acres of private grounds, Rhinefield House is a magnificent country house venue with traditional meeting rooms in the main house and a contemporary self-contained conference centre, Hurst Castle. Overlooking the forest from floor-to-ceiling windows, Hurst Castle has plenty of space and is ideal for meetings, conferences, product launches and exclusive use events.

Rhinefield House Hotel Rhinefield Road, Brockenhurst, Hampshire SO42 7QB (sat nav SO42 7QB) 01590 622922 or 0845 072 7516\* rhinefieldhouse@handpicked.co.uk

Back to contents



#### MIDLANDS

Ettington Park Hotel Stratford-upon-Avon, Warwickshire



New Hall Hotel & Spa Sutton Coldfield, Birmingham



# At a glance

Prime locations for Birmingham, Worcester, Stratford-upon-Avon and Northampton Access to Birmingham

Access to Birmingham International airport

Connections to M40, M1, M6 M5 and other major roads




Fawsley Hall Hotel & Spa Fawsley, Northamptonshire



Stanbrook Abbey Hotel Callow End, Worcester

# ETTINGTON PARK

STRATFORD-UPON-AVON, WARWICKSHIRE



# At a glance

48 bedrooms 5 flexible meeting rooms Host up to 100 delegates



# Nearest Motorway Link

M40 11 miles



# Nearest Airport

Birmingham 31 miles



## Nearest Train Station

Stratford-upon-Avon 6 miles



## 40 Acres

Private grounds



## Swimming Pool and Tennis Court

Pool, spa pool, steam room and sauna



### Wi-Fi

Complimentary high speed Wi-Fi



## Parking

Complimentary parking



# Electric Vehicle Charge Point

On-site charging



# Room Capacities

#### ETTINGTON PARK HOTEL

	Max Capacity	Cabaret	Classroom	Theatre	U-Shape	Boardroom	Reception	Dining	Dimensions (metres)	Meeting Rooms	Bedrooms
Long Gallery	100	64	48	100	42	48	100	100	L21 x W5.4 x H6.1	6	48
South Room	100	40	32	90	30	35	100	60	L11.6 x W7.2 x H4.2		
Library	60	24	24	54	24	28	60	44	L10.5 x W4.6 x H6.2		
Courtyard	60	30	24	60	24	24	60	50	L10.7 x W5.9 x H2.7		
Chapel	30	-	-	30	-	14	-	14	L6.1 x W3.4 x H3.4		
Oval Office	10	-	-	-	-	10	-	10	L4.2 x W4.2 x H3.2		
5 syndicate rooms also availa	able - E	Boardi	oom	capac	ity 6						




Set within the stunning Cotswolds landscape and a stone's throw from Stratford-upon-Avon, Ettington Park is a Neo-Gothic mansion with versatile space inside and 40 acres of grounds in which to enjoy a full range of team building events.

Ideal for conferences, meetings and exclusive use events, Ettington Park's function rooms are full of character and charm yet offer natural daylight and a comfortable and inspiring environment for modern-day events.

Ettington Park Hotel Alderminster, Stratford-upon-Avon, Warwickshire CV37 8BU (sat nav CV37 8BU) 01789 450123 or 0845 072 7454\* ettingtonpark@handpicked.co.uk

# FAWSLEY HALL HOTEL & SPA FAWSLEY, NORTHAMPTONSHIRE



# At a glance

60 bedrooms

I flexible meeting rooms

Host up to 180 delegates

Private cinema

Stand-alone Georgian

Knightley Court



## Nearest Motorway Link

M1 / M40 13 miles



## Nearest Airport

Birmingham 25 miles



## Nearest Train Station

Long Buckby 11 miles / Northampton 15 miles



## Within a 2000 acre estate

Gardens landscaped by Capability Brown



## Health Club and Spa

Gym, outdoor hydro pool, indoor pool



### Wi-Fi

Complimentary high speed Wi-Fi



## Parking

Complimentary parking



# **Room Capacities**

#### **FAWSLEY HALL HOTEL & SPA**

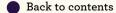
	Max Capacity	Cabaret	Classroom	Theatre	U-Shape	Boardroom	Reception	Dining	Dimensions (metres)	Meeting Rooms	Bedrooms
Saunders	180	64	64	120	40	40	180	120	L15.5 x W8.6 x H4	7	60
Salvin Longroom	120	56	36	100	35	40	120	90	L13.8 x W6.7 x H4.5		
Salvin Boardroom	90	40	24	80	25	25	90	60	L11.5 x W7.3 x H4.5		
Georgian Boardroom	12	-	-	-	-	12	-	-	L7 x W5 x H3.9		
Valentine Suite	90	48	35	90	-	40	90	60	L13.6 x W5.3 x H3.6		
- Valentine	65	32	18	54	20	25	65	40	L7.4 x W5.3 x H3.6		
- Bowater	24	-	10	24	12	14	20	20	L6.2 x W5.4 x H3.6		
Tack Room	12	-	-	-	-	12	12	-	L5.7 x W4.2 x H3.6		



Fawsley Hall is located in a beautiful rural position in the Northamptonshire countryside near to the Silverstone Circuit and within easy reach of major motorways.

With exceptional facilities for meetings, conferences and team building events, Fawsley Hall offers a number of function rooms in the main house in addition to the self-contained Knightley Court, a Grade II listed dedicated conference centre complete with a function suite, flexible meeting rooms, a bar, cloakrooms and a cinema.

**Fawsley Hall Hotel & Spa** Fawsley, Daventry, Northamptonshire NN11 3BA (sat nav NN11 3BA) 01327 892000 or 0845 072 7482\* fawsleyhall@handpicked.co.uk



# NEW HALL

SUTTON COLDEIELD, BIRMINGHAM



# At a glance



## Nearest Motorway Link M6 Toll / M6 / M42 5 miles



Nearest Airport Birmingham 12 miles



# Nearest Train Station

Sutton Coldfield 2 miles / Birmingham New Street 8 miles



# 26 Acres

Private grounds, pitch and putt



# Health Club and Spa

Gym, pool, tennis court, spa



### Wi-Fi

Complimentary high speed Wi-Fi



# Parking

Complimentary parking



# Room Capacities

#### **NEW HALL HOTEL & SPA**

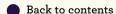
	Max Capacity	Cabaret	Classroom	Theatre	U-Shape	Boardroom	Reception	Dining	Dimensions (metres)	Meeting Rooms	Bedrooms
Garden Pavilion	200	120	80	180	50	60	200	150	L27 x W12 x H3.9	6	60
Chadwick	14	-	-	-	-	14	-	-	L6.8 x W4.9 x H2.8		
Great Chamber	65	30	18	65	30	30	60	50	L11.2 x W5.3 x H6		
Sir Alfred Owen	40	18	18	40	18	18	30	-	L6.7 x W7.3 x H2.8		
Garden Room	12	-	-	-	-	10	-	12	L5.7 x W4.5 x H2.7		
Oak	8	-	-	-	-	8	-	8	L4.4 x W4.2 x H2.2		



New Hall is a hidden gem of a meetings venue set within glorious grounds and located within easy reach of the M6, M42 and the NEC.

Reputed to be the oldest inhabited moated property in England, New Hall has a number of unique venue spaces including the magnificent Great Chamber which was originally built for King Henry VIII. The chamber, with its intricately painted ceiling, original leaded windows and impressive outlook, is a popular historic venue for boardroom and cabaret meetings as well as unique private dining events.

New Hall Hotel & Spa Walmley Road, Sutton Coldfield, Birmingham B76 1QX (sat nav B76 1PH) 0121 378 2442 or 0845 072 7577\* newhall@handpicked.co.uk



# STANBROOK ABBEY

WORCESTER



# At a glance

70 bedrooms
15 flexible meeting rooms
Host up to 400 delegates
Games room, wine cellar and
snooker room



## Nearest Motorway Link

M5 5 miles



# Nearest Airport

Birmingham 40 miles



# Nearest Train Station

Worcester 5 miles



#### 26 Acres

Private grounds



### Wi-Fi

Complimentary high speed Wi-Fi



### Parking

Complimentary parking



# Electric Vehicle Charge Point

On-site charging



# Room Capacities

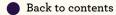
#### STANBROOK ABBEY HOTEL

	Max Capacity	Cabaret	Classroom	Theatre	U-Shape	Boardroom	Reception	Dining	Dimensions (metres)	Meeting Rooms	Bedrooms
Garden Pavilion	400	224	105	350	60	68	400	280	L24.1 x W14.8 x H4.1/2.7	15	70
St Anne's Hall	120	56	44	70	30	38	120	90	L13.8 x W8.5 x H8.7		
Library Bar	40	-	-	20	-	-	40	12	L8.2 x W6		
Callow Great Hall	250	-	20	190	-	54	250	54	L15.5 x W9.9 x H10.7		
Groom's Room	20	10	-	-	-	12	20	12	L6.1 x W6.1		
Boardroom	20	8	-	-	-	14	20	14	L6.2 x W6 x H3.4		
Clarence Room	20	10	12	20	-	14	20	14	L6.6 x W5 x H3.3		
East Room	60	32	20	60	24	32	60	60	L8.6 x W8.6 x H3.9		
Manor House	40	-	-	30	-	-	40	-	L7 x W5.5		
Georges Bar	250	-	-	-	-	-	250	-	L19.7 x W10.2		
The Bake House	12	-	-	-	-	8	12	8	L4.5 x W3.6		
Nuns Hermitage	6	-	-	-	-	6	6	6	L3.8 x W3		
Monks Hermitage	6	-	-	-	-	6	6	6	L3.8 x W3		
Wine Cellar	20	-	-	-	-	10	20	10	L4.6 x W2		
Games Room	20	-	-	-	-	-	20	-	L6.6 x W4.2		



Located five miles from the cathedral city of Worcester at the foot of the Malvern Hills, Stanbrook Abbey is one of the Midland's premier events venues. A truly unique venue in its design and versatility, Stanbrook Abbey has multiple conference suites, traditional boardrooms, a games room, a garden pavilion and the impressive Callow Great Hall.

**Stanbrook Abbey Hotel** Jennet Tree Lane, Callow End, Worcester WR2 4TY 01905 832940 stanbrookabbey@handpicked.co.uk





#### NORTH

Crathorne Hall Hotel Yarm, North Yorkshire



At a glance

Prime locations for Manchester, Leeds and Middlesbrough

Access to Durham Tees Valley, Manchester and Leeds Bradford airports

Connections to M6, A1 and other major roads



Wood Hall Hotel & Spa Wetherby, West Yorkshire

Rookery Hall Hotel & Spa Nantwich, Cheshire

# CRATHORNE HALL HOTEL YARM. NORTH YORKSHIRF



# At a glance

37 bedrooms 6 flexible meeting rooms Host up to 120 delegates



# Nearest Motorway Link

A19 / A1 / M1 1 mile



## Nearest Airport

Durham Tees Valley 6 miles



### Nearest Train Station

Yarm 2.9 miles / Eaglescliffe 5.3 miles



## 15 Acres

Private grounds



#### Wi-Fi

Complimentary high speed Wi-Fi



# Parking

Complimentary parking



# Electric Vehicle Charge Point

On-site charging



# Room Capacities

#### CRATHORNE HALL HOTEL

	Max Capacity	Cabaret	Classroom	Theatre	U-Shape	Boardroom	Reception	Dining	Dimensions (metres)	Meeting Rooms	Bedrooms
Edwardian Room	100	40	40	100	30	30	80	60	L11.5 x W6.5 x H4.2	6	37
Presidents Lounge	30	24	30	30	15	20	30	26	L7.6 x W6.1 x H3.4		
Yorkshire	40	-	16	40	-	20	40	24	L9.7 x W3.8 x H3.3		
Durham	28	16	16	28	16	16	28	16	L6.2 x W6 x H3.4		
Cumbria	16	-	10	16	-	8	-	12	L4.3 x W4.5 x H3.3		
Drawing Room	120	80	70	120	40	40	120	100	L18.9 x W6.5 x H4.2		



Located near to Teesside and midway between York and Newcastle, Crathorne Hall is a grand Edwardian property ideal for residential meetings and exclusive use events.

Meeting rooms have been sympathetically modernised to make the most of their traditional features and natural light. From board meetings to large conferences, Crathorne Hall's meeting spaces are light and airy and there are plenty of outdoor lawns and terrace spaces for alfresco dining and pre-event reception drinks.

Crathorne Hall Hotel Crathorne, Yarm, North Yorkshire TS15 0AR (sat nav TS15 0AR) 01642 700398 or 0845 072 7440\* crathornehall@handpicked.co.uk

# ROOKERY HALL HOTEL & SPA NANTWICH, CHESHIRE



# At a glance

70 bedrooms
7 flexible meeting rooms
Host up to 200 delegates
Team building activity field



# Nearest Motorway Link

M6 10 miles



# Nearest Airport

Manchester 25 miles



#### Nearest Train Station

Crewe 5 miles



### 38 Acres

Private grounds



# Health Club and Spa

Gym, pool, classes, spa



## Wi-Fi

Complimentary high speed Wi-Fi



# Parking

Complimentary parking



# Electric Vehicle Charge Point

On-site charging



# Room Capacities

#### **ROOKERY HALL HOTEL & SPA**

	Max Capacity	Cabaret	Classroom	Theatre	U-Shape	Boardroom	Reception	Dining	Dimensions (metres)	Meeting Rooms	Bedrooms
Worleston	200	120	90	200	50	60	200	160	L15.7 x W14.8 x H3.4	7	70
- Calveley	120	50	45	120	36	36	120	80	L15.7 x W7.4 x H3.4		
- Wardle	120	50	45	120	36	36	120	80	L15.7 x W7.4 x H3.4		
Wybunbury	120	60	45	100	50	50	120	70	L19.1 x W6.3 x H2.4		
- Tarvin	60	30	24	60	28	28	60	50	L10.6 x W6.3 x H2.4		
- Tarporley	40	24	18	40	20	20	40	30	L8.5 x W6.3 x H2.4		
Audlem	30	20	12	24	16	18	30	20	L7.8 x W4.8 x H2.4		
Burland	10	-	-	-	8	10	-	10	L4.9 x W4.9 x H2.4		
Weaver Bar	100	-	-	-	-	-	100	-	L9.9 x W8.2 x H3.2		



Rookery Hall is located amid breath-taking picturesque Cheshire countryside and within easy reach of Crewe, Stoke-on-Trent, Manchester, Liverpool and Chester.

With its mix of traditional, elegant function space in the main house along with an onsite self-contained dedicated conference centre and spa, Rookery Hall is a popular venue for product launches, large conferences and team building events in its extensive grounds.

**Rookery Hall Hotel & Spa** Main Road, Worleston, Nantwich, Cheshire CW5 6DQ (sat nav CW5 6DQ) 01270 610016 or 0845 072 7533\* rookeryhall@handpicked.co.uk

# WOOD HALL HOTEL & SPA WETHERBY, WEST YORKSHIRE



# At a glance

44 bedrooms
4 flexible meeting rooms
Host up to 100 delegates



# Nearest Motorway Link

A1 / M1 5 miles



# Nearest Airport

Leeds / Bradford 11 miles



## **Nearest Train Station**

Harrogate 11 miles / Leeds 12 miles / York 16 miles



### 100 Acres

Private grounds



## Health Club and Spa

Gym, pool, spa



### Wi-Fi

Complimentary high speed Wi-Fi



## Parking

Complimentary parking



# Electric Vehicle Charge Point

On-site charging



# Room Capacities

#### WOOD HALL HOTEL & SPA

	Max Capacity	Cabaret	Classroom	Theatre	U-Shape	Boardroom	Reception	Dining	Dimensions (metres)	Meeting Rooms	Bedrooms
Vavasour	100	60	40	100	45	40	100	100	L13.4 x W9.5 x H3.3	4	44
- Manton	50	32	20	50	18	20	-	50	L6.6 x W9.5 x H3.3		
- Denby	50	32	20	50	18	20	-	50	L6.6 x W9.5 x H3.3		
Wharfedale	20	-	10	20	14	16	20	20	L7.6 x W4.1 x H2.3		
Linton	14	-	-	-	-	10	-	14	L7.2 x W3.9 x H2.4		



Set high on a hill within 30 minutes of Leeds, Harrogate and York, Wood Hall is a grand country house that offers a variety of meeting spaces with an elegant blend of traditional and modern décor. With dramatic views and a lovely ambience, Wood Hall creates a perfect setting for inspirational meetings and events and boasts plenty of outdoor space for dining and team building.

Wood Hall Hotel & Spa Trip Lane, Linton, Wetherby, West Yorkshire LS22 4JA (sat nav LS22 4JA) 01937 587271 or 0845 072 7564\* woodhall@handpicked.co.uk



#### SCOTLAND



Norton House Hotel & Spa Edinburgh

# NORTON HOUSE

HOTEL & SPA **EDINBURGH** 



# At a glance

83 bedrooms Dedicated conference facility



# Nearest Motorway Link

M9 1 mile



## **Nearest Airport**

Edinburgh 3 miles



#### Nearest Train Station

Edinburgh Gateway 4 miles



### 55 Acres

Private grounds



# Health Club and Spa

Gym, pool, classes, spa



Complimentary high speed Wi-Fi



## Parking

Complimentary parking



# Electric Vehicle Charge Point

On-site charging



# **Room Capacities**

#### NORTON HOUSE HOTEL & SPA

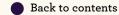
	Max Capacity	Cabaret	Classroom	Theatre	U-Shape	Boardroom	Reception	Dining	Dimensions (metres)	Meeting Rooms	Bedrooms
Usher Suite	256	120	130	256	80	50	256	200	L18.5 x W11.6 x H3.4	14	83
Garden Suite	200	100	100	200	70	50	200	140	L16 x W10.5 x H3.5		
- Meadow	100	50	30	100	30	30	60	60	L10.5 x W8 x H3.5		
- Orchard	100	50	30	100	30	30	60	60	L10.5 x W8 x H3.5		
Oak	70	20	20	40	24	20	70	40	L11.5 x W8 x H2.4		
Verandah	70	24	20	40	24	22	70	40	L8.8 x W5.9 x H3.4		
The Linden	40	20	20	40	16	20	40	30	L7.4 x W5.2 x H3.8		
Gathering 1	30	-	-	20	-	12	-	-	L4.5 x W3.5 x H3		
Gathering 2	30	-	-	20	-	12	-	-	L4.5 x W3.5 x H3		
Gathering 3	20	-	-	12	-	8	-	-	L4 x W2.5 x H2.5		
Gathering 4	40	-	-	30	-	16	-	-	L5.6 x W3.9 x H2.4		
Gathering 5	20	-	-	16	-	6	-	-	L3.3 x W3.5 x H2.4		
Gathering 6	40	-	-	30	-	16	-	-	L5.4 x W3.4 x H2.4		
The Redwood	30	12	15	30	12	16	30	30	L7.3 x W5 x H4		
Drawing Room	40	20	20	40	16	20	30	30	L7.3 x W5.1 x H3.5		



Set within 55 acres of peaceful countryside, Norton House is a country house hotel just five minutes from Edinburgh airport.

With versatile function space, Norton House boasts a number of meeting rooms and function suites as well as a modern, dedicated conference centre located within a pretty original walled garden.

Norton House Hotel & Spa Ingliston, Edinburgh EH28 8LX (sat nav EH28 8LX) 0131 333 1275 or 0845 072 7468\* nortonhouse@handpicked.co.uk





#### CHANNEL ISLANDS

Grand Jersey Hotel & Spa St Helier, Jersey



18 L'HORIZON

L'Horizon Beach Hotel & Spa St Brelade, Jersey

# At a glance

Prime locations for St Peter Port, St Helier and St Brelade's Bay Access to Jersey and Guernsey airports Daily sailings from the UK and France



St Pierre Park Hotel, Spa & Golf Resort St Peter Port, Guernsey

# GRAND JERSEY

- HOTEL & SPA ST HELIER JERSEY









## Nearest Airport

Jersey 4 miles / access from major UK airports



#### Ferries

Daily sailings from the UK and France



## Sea View

Beachside hotel



# Health Club and Spa Gym, pool, spa



#### Wi-Fi

Complimentary high speed Wi-Fi



# Parking

Limited spaces available



# Electric Vehicle Charge Point

On-site charging



# Room Capacities

#### **GRAND JERSEY HOTEL & SPA**

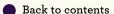
	Max Capacity	Cabaret	Classroom	Theatre	U-Shape	Boardroom	Reception	Dining	Dimensions (metres)	Meeting Rooms	Bedrooms
Grand Suite	250	72	80	150	40	50	250	110	L20.5 x W7.9 x H3.7	8	123
Alice Suite	8	-	-	-	-	8	-	8	L5.5 x W4.5 x H2.5		
Leopold Suite	80	36	30	55	24	26	80	60	L8.1 x W12.5 x H2.5		
- Arthur Suite	35	18	20	30	14	22	35	25	L8.1 x W6.3 x H2.5		
- Alfred Suite	35	18	20	30	14	22	35	25	L8.1 x W6.3 x H2.5		
Beatrice Suite	16	-	-	-	-	16	-	16	L7.5 x W6.5 x H2.5		
Private Cinema	36	-	-	36	-	-	-	-	L6 x W5 x H2.5		
Park Suites Foyer	50	-	-	-	-	-	50	-	L8.1 x W7.4		



Grand Jersey Hotel and Spa offers stylish function rooms combined with exceptional food choices and accompanying views of St Aubin's Bay. Located just 15 minutes from Jersey Airport and within walking distance of St Helier.

Park Suites features a number of different spaces to cater for a variety of events. These include intimate meeting rooms perfect for board meetings, an executive lounge area with a bar for informal break-out sessions and flexible event spaces for exhibitions and showcases. There is also a custom-built private cinema perfect for hosting presentations.

**Grand Jersey Hotel & Spa** Esplanade, St Helier, Jersey JE2 3QA (sat nav JE2 3QA) 01534 722301 grandjersey@handpicked.co.uk



# L'HORIZON

- BEACH HOTEL & SPA -ST BRELADE'S BAY JERSEY



# At a glance



## Nearest Airport

Jersey 2 miles / access from major UK airports



### **Ferries**

Daily sailings from the UK and France



### Sea View

--- Beachside hotel



# Health Club and Spa

Gym, pool, spa



### Wi-Fi

Complimentary high speed Wi-Fi



## Parking

Complimentary parking



# Electric Vehicle Charge Point

On-site charging



## **Room Capacities** Click to view

#### L'HORIZON BEACH HOTEL & SPA


	Max Capacity	Cabaret	Classroom	Theatre	U-Shape	Boardroom	Reception	Dining	Dimensions (metres)	Meeting Rooms	Bedrooms
Crystal	300	150	100	300	60	70	300	300	L22.8 x W12.2 x H3.1	5	106
- Crystal (East)	180	100	70	180	50	50	120	120	L15.5 x W12.2 x H3.1		
- Crystal (West)	80	48	40	80	28	25	80	50	L7.3 x W12.2 x H3.1		
Drawing Room	50	32	20	40	20	24	50	35	L8.9 x W5.6 x H2.4		
The Boardroom	14	-	-	-	-	14	-	14	L9 x W4.5 x H2.9		
The Atlantic Room	50	-	-	-	-	-	50	50	L10.4 x W7.7 x H2.2		



If you are looking for a stunning beachside setting then look no further than L'Horizon Beach Hotel and Spa, located in the middle of St Brelade's Bay on the island of Jersey.

The hotel is easily accessible, just 2 miles from Jersey Airport with connections to 25 UK airports and at least 12 flights a day from London alone. The hotel is well suited for residential training, conferences or team building events and the setting provides the perfect backdrop for fresh thinking.

L'Horizon Beach Hotel & Spa La Route de la Baie, St Brelade, Jersey JE3 8EF (sat nav JE3 8EF) 01534 743101 lhorizon@handpicked.co.uk



# ST PIERRE PARK

- HOTEL, SPA & GOLF RESORT -ST PETER PORT, GUERNSEY



# At a glance



## Nearest Airport

Guernsey 4 miles / access from major UK airports



## **Ferries**

Daily sailings from the UK and France



# 35 Acres

Private grounds, golf course



# Health Club and Spa

Gym, pool, classes, spa



#### Wi-Fi

Complimentary high speed Wi-Fi



### Parking

Complimentary parking



# Room Capacities

#### ST PIERRE PARK HOTEL. SPA & GOLF RESORT


	Max Capacity	Cabaret	Classroom	Theatre	U-Shape	Boardroom	Reception	Dining	Dimensions (metres)	Meeting Rooms	Bedrooms
La Fontaine Suite	350	184	150	320	70	78	350	288	L23.2 x W19 x H2.7	7	131
La Seigneurie	200	80	100	200	60	78	200	144	L20.1 x W9.6 x H2.9		
Petite Fontaine	50	32	30	50	28	30	50	48	L10.1 x W7.6 x H2.7		
Petite Seigneurie	50	32	25	50	28	30	50	40	L9.3 x W7.1 x H2.9		
Victor Hugo Suite	120	80	75	150	60	70	120	108	L24.5 x W7.9 x H2.3		
- Liberte	50	32	25	50	22	26	50	36	L10 x W7.9 x H2.3		
- Fraternite	50	24	25	50	22	24	50	36	L7.7 x W7.9 x H2.3		
- Egalite	50	24	25	50	16	20	50	36	L6.8 x W7.9 x H2.3		



Situated in St Peter Port in Guernsey, St Pierre Park has the most comprehensive offering for meetings, conferences, team building and incentive experiences on the island under one roof.

Providing an inspirational setting for award ceremonies, product launches and team building events with extensive space both inside and out.

**St Pierre Park Hotel, Spa & Golf Resort** St Peter Port, Guernsey GY1 1FD (sat nav GY1 1FD) 01481 728282 stpierrepark@handpicked.co.uk



# Our Commitment

### Flexible Approach for Bookers

Our best price promise

Flexible room set-up options

Packages with transparent pricing

Detailed personalised quote sent within one hour for a single site enquiry and within four hours for a multi-site enquiry

Complimentary room hire on 24 and 32 hour residential meetings

Final invoice sent within three working days post event

Contract issued within 48 hours of written or verbal confirmation

Courtesy call made 24-48 hours prior to the event to check final details

### Peace of Mind for Organisers

Priority reserved car parking

Event room set up one hour before agreed start time

Electronic support pack with table top multi-plug adaptors, Alexa smart speaker, LCD projector and screen, flip chart and stationery pack

Flexible food options using locally-sourced ingredients

Dedicated Hand Picked Host available from the moment you arrive and at the touch of a button from your meeting room

## Satisfaction for Delegates

Classic architectural features with contemporary comforts

Fast, efficient Wi-Fi in your meeting room and throughout the venue

Morning and afternoon breaks with locally sourced treats

Delicious and creative lunch options

Unlimited tea and coffee

Complimentary on-site car parking

Privilege Business Rewards

Join our exciting loyalty programme to earn points for your conferences, meetings and accommodation. As a member, corporate bookers or agents can redeem points for a variety of exclusive Hand Picked experiences, or for high street shopping vouchers.

		Page number	Max Capacity	Cabaret	Classroom	Theatre	U-Shape	Boardroom	Reception	Dining
	Brandshatch Place Hotel & Spa Kent	12	160	60	48	160	36	31	150	110
	Buxted Park Hotel East Sussex	14	200	85	60	180	45	50	200	120
M25 & South East	Chilston Park Hotel Kent	16	150	46	50	120	40	50	150	100
1120 0. 00 000	Nutfield Priory Hotel & Spa Surrey	18	120	60	50	100	40	42	120	100
	Woodlands Park Hotel Surrey	20	200	90	40	200	44	50	200	150
	Audleys Wood Hotel Hampshire	24	200	160	80	200	45	60	200	200
South West	Bailbrook House Hotel Bath	26	200	80	64	160	40	48	200	120
	Rhinefield House Hotel Hampshire	28	160	60	72	160	55	56	130	100
	Ettington Park Hotel Warwickshire	32	100	64	48	100	42	48	100	100
Midlands	Fawsley Hall Hotel & Spa Northamptonshire	34	180	64	64	120	40	40	180	120
Midiands	New Hall Hotel & Spa Birmingham	36	200	120	80	180	50	60	200	150
	Stanbrook Abbey Hotel Worcester	38	400	224	105	350	60	68	400	280
	Crathorne Hall Hotel North Yorkshire	42	120	80	70	120	50	50	120	100
North	Rookery Hall Hotel & Spa Cheshire	44	200	120	90	200	50	60	200	160
	Wood Hall Hotel & Spa West Yorkshire	46	100	60	40	100	45	40	100	100
Scotland	Norton House Hotel & Spa Edinburgh	50	300	120	130	300	80	50	300	200
	Grand Jersey Hotel & Spa Jersey	54	250	72	80	150	40	50	250	110
Channel Islands	L'Horizon Beach Hotel & Spa Jersey	56	300	150	100	300	60	70	300	300
	St Pierre Park Hotel, Spa & Golf Resort Guernsey	58	350	184	150	320	70	78	350	276

Largest room dimensions (metres)	Meeting Rooms	Bedrooms	Nearest Airport (miles)	Nearest Motorway (miles)	Nearest Train Station (miles)	Gym	Spa	Pool
L14.4 x W11.1 x H3	6	38	London City (20)	M25/M20 (5)	Longfield (2)	1	1	<b>✓</b>
L13.6 x W9.1 x H4	7	44	Gatwick (24)	M23/M25 (24)	Buxted (0.5)	✓	-	-
L15.2 x W7.8 x H3	10	53	Gatwick (43)	M25/M20 (6)	Lenham (1.5)	-	-	-
L12.6 x W8.8 x H4.9	9	60	Gatwick (10)	M25 (4)	Redhill (2)	✓	1	✓
L13 x W12 x H3	9	57	Heathrow (16)	M25 (6)	Cobham (1)	✓	-	-
L30 x W12 x H2.3	6	72	Southampton (31)	M3 (2)	Basingstoke (2)	-	-	-
L17.8 x W8.4 x H3.5	13	94	Bristol (20)	M4 (8)	Bath Spa (2.5)	✓	-	-
L14.6 x W8.3 x H3	9	50	Bournemouth (20)	M27 (8)	Brockenhurst (3)	✓	1	✓
L21 x W 5.4 x H 6.1	6	48	Birmingham (31)	M40 (11)	Stratford-upon-Avon (6)	-	-	✓
L15.5 x W8.6 x H4	7	60	Birmingham (25)	M1/M40 (13)	Long Buckby (11)	✓	1	✓
L27 x W12 x H3.9	6	60	Birmingham (12)	M6/M42 (5)	Sutton Coldfield (2)	✓	1	✓
L24.1 x W14.8 x H4.1/2.7	15	70	Birmingham (40)	M <sub>5</sub> (5)	Worcester (5)	-	-	-
L18.9 x W6.5 x H4.2	6	37	Durham Tees Valley (6)	A19 (1)	Yarm (2.9)	-	-	-
L15.7 x W14.8 x H3.4	7	70	Manchester (25)	M6 (10)	Crewe (5)	✓	1	✓
L13.4 x W9.5 x H3.3	4	44	Leeds/Bradford (11)	A1 (5)	Harrogate (11)	✓	1	✓
L18.5 x W11.6 x H3.4	14	83	Edinburgh Gateway (4)	M9 (1)	Edinburgh Haymarket (7)	✓	1	✓
L20.5 x W7.9 x H3.7	8	123	Jersey (4)	-	-	1	1	✓
L22.8 x W12.2 x H3.1	5	106	Jersey (2)	-	-	✓	1	✓
L23.2 x W19 x H2.7	7	131	Guernsey (4)	-	-	1	1	1



### **Hand Picked Hotels**

Meetings and Events Desk The Stables, Crathorne Hall Hotel, Crathorne, Yarm, North Yorkshire TS15 OAR

01642 706600 or 0845 458 0902\* enquiries@handpicked.co.uk

## handpickedhotels.co.uk

\*Calls will be charged at 5p per minute plus your telephone provider's access charge.

#### Our venues

### M25 & South East

- \_\_\_\_\_ 1. Brandshatch Place Hotel & Spa Fawkham, Kent
- 2. Buxted Park Hotel Ashdown Forest, East Sussex
- 3. Chilston Park Hotel Lenham, Kent
- \_\_\_\_\_ **4. Nutfield Priory Hotel & Spa** Nutfield, Surrey
- 5. Woodlands Park Hotel Cobham, Surrey

#### South West

- 6. Audleys Wood Hotel Basingstoke, Hampshire
- **7. Bailbrook House Hotel** Bath, Somerset
- 8. Rhinefield House Hotel The New Forest, Hampshire

#### Midlands

- 9. Ettington Park Hotel Stratford-upon-Avon, Warwickshire
- 10. Fawsley Hall Hotel & Spa Fawsley, Northamptonshire
- 🛑 11. New Hall Hotel & Spa Sutton Coldfield, Birmingham
- 12. Stanbrook Abbey Hotel Callow End, Worcester

#### North

- 13. Crathorne Hall Hotel Yarm, North Yorkshire
- **14. Rookery Hall Hotel & Spa** Nantwich, Cheshire
- 🛑 15. Wood Hall Hotel & Spa Wetherby, West Yorkshire

#### Scotland

■ 16. Norton House Hotel & Spa Edinburgh

#### Channel Islands

- 17. Grand Jersey Hotel & Spa St Helier, Jersey
- **18. L'Horizon Beach Hotel & Spa** St Brelade, Jersey
- 19. St Pierre Park Hotel, Spa & Golf Resort St Peter Port, Guernsey